





SCREW COMPRESSORS OIL-FREE

Over 100,000 compressed air users expect more when it comes to their compressed air supply. **BOGE air provides them with**

the air to work.


BOGE oil-free screw compressors have long since proved their importance to compressed air users in critical applications such as pharmaceutical, food and semiconductor industries where absolutely oil-free compressed air is prerequisite.

With a BOGE oil-free screw there is no chance that oil can penetrate the compression process that means oil free air from the start. Oil-free air means less expensive downstream air treatment and moreover these compressors have been engineered for the safe and reliable generation of large quantities of oil-free air, energy efficiently, in base load or intermittent mode.

CONTENTS

OIL-FREE SCREW COMPRESSORS	4
SO SERIES	6

Clean and efficient compressed air: With BOGE screw compressors.



SOPHISTICATED TECHNOLOGY

Using a two-stage airend ensures very low specific power consumption. The machines are direct driven with frequency control as an option on all compressors.

The shafts are sealed by a combination of special sealing rings and a two-stage labyrinth


vented to atmosphere. This system ensures optimum operational reliability. The precision rotors are finished with a durable coating that prevents corrosion.

The amply dimensioned airend roller bearings are of the highest quality and very durable giving

the most reliable service life even in the most demanding operational conditions.

These special bearings eliminate the need for other more traditional means of axial thrust compensation. Clean air from the start: BOGE oil-free screws operate at much higher speeds than oil-injected counterparts and the heat of compression is therefore dissipated differently. The special BOGE airend and the cooling concept are the centrepiece of the design. Both components have been designed to provide utmost safety and maximum efficiency – ideally suited for sensitive fields of application.


SOPHISTICATED CONCEPT



EFFICIENT COOLING AIR CIRCULATION

BOGE oil-free screw compressors are divided into three clearly defined sections. The component parts are intelligently positioned along the cooling air flow – for increased service life and prompt availability of compressed air. Control electronics, electrical components and motor are located in the coolest part of the machine.

Both airend stages are easily accessible. Because a separate cooling air fan is fitted as standard an optional cowl cooler can be mounted directly on the compressor. As the discharge air is cooled, no additional discharge ducting is required which means the compressor can be installed according to individual requirements



RELIABLE COOLING CONCEPT

BOGE oil-free screws are available air or water-cooled. A tube in shell principal is used for water cooling. Water flows through the pipes and the compressed air around them, which means that the "dirty" medium passes through the pipes – this facilitates easy maintenance and cleaning. The use of ribbed pipes on the compressed air side and plain pipes on the water-side ensure a high degree of efficiency. Flanged pipes also ensure the replacement of the cooling module without having to remove a single component whereas easily extractable pipe bundles make cleaning in mounted condition simpler than ever. The coolant can be treated to achieve the necessary water quality if required. Where no cooling water is available BOGE can supply a chilling system. Air cooling is possible in many applications which means that a cooling water supply and the associated costs can be totally eliminated.



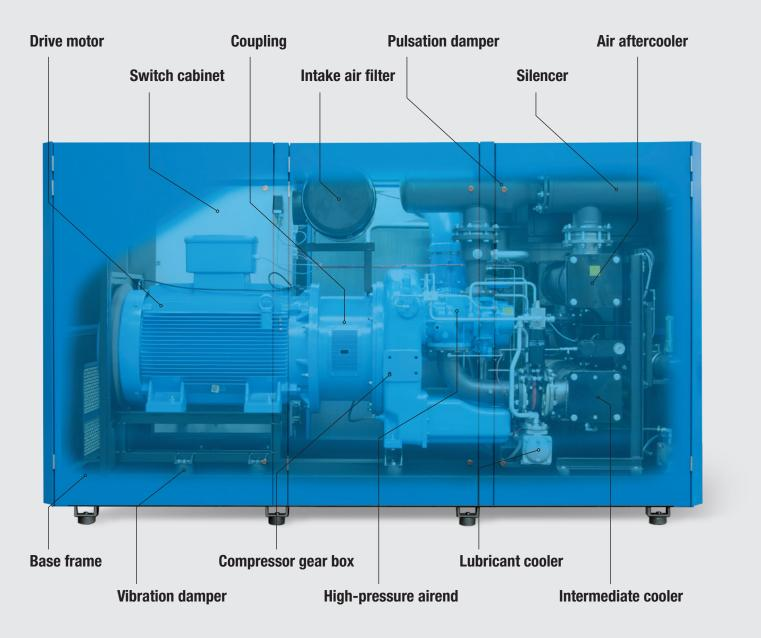
Premium Efficiency: IE3 Motors

The SO series compressors offer the best possible energy efficiency thanks to economical IE3 motors of the premium efficiency class.

The safe way to generate oil-free compressed air:

Design advantages of the SO series.

INTELLIGENT DESIGN



(Example shows water cooled system)

Precise engineering for clean results: The SO series is characterised by its intelligent design, innovative functional principle and high quality workmanship. Its dependable quality and high efficiency ensure safe and cost effective generation of oil-free compressed air. Air or water-cooled, fixed or variable speed options are available to suit most every site condition.

CONVINCING ADVANTAGES



HIGH QUALITY AND MAINTENANCE FRIENDLY DESIGN

Ease of maintenance was one of the crucial design factors when developing the SO series. All component parts are easily accessible which facilitates prompt and hassle free maintenance. The use of high quality materials and the reduced number of wear parts make the BOGE oil-free screw compressors as efficient and reliable as any demanding customer would expect. The entire production process is subject to permanent quality assurance and is closely monitored by an experienced quality team – from receiving inspection of purchased parts to final inspection and testing.



FREQUENCY CONTROL (OPTIONAL FEATURE)

The SO series is available with frequency control as an option. It is designed to optimise demand fluctuations enabling a particularly energy efficient operation. The frequency converter is supplied either separately or integrated into the switch cabinet. Part load regulation is then achieved by dynamic speed change. Frequency controlled screw compressors are intended for use as stand-alone machines or ideally suited when covering peak loads in multiple compressor systems with high oil-free compressed air demands.



PRIME COMPRESSOR CONTROL

The PRIME control is the latest state-of-the-art energy efficient controller to come from BOGE. A large-scale back-lit LC display with clear text information shows error/maintenance messages, operating status and all operating parameters on three main menus. Volume flow and pressure characteristics are graphically displayed and freely scalable. The modular design means optional displays – e.g. pressure dew point – can be easily added. The PRIME is fitted with an integral real-time clock and a switch clock function making it possible to control external equipment. Communication is effected via RS 485 interfaces or potential-free contacts.

SO 61 to **SO 126** Oil-free screw compressors (air or water cooled)

Free air delivery: $5.25 - 13.01 \text{ m}^3/\text{min}$, 185 - 459 cfmPressure range: 8 - 10 bar, 115 - 150 psigMotor range: 45 - 90 kW, 60 - 125 HP





EFFICIENT DRIVE

All machines in the series come with premium efficiency-class BOGE IE-3 motors. From the moment of initial start-up, these motors save you energy and ensure sustained cost-optimised compressed-air production in the long term.



EFFICIENT COOLING

A radial fan is used for cowl ventilation. It provides powerful suction, allowing for longer air ducts to be connected. Compared to conventional axial fans, the radial fan saves a good deal of energy and is also smooth-running and quiet.



EFFICIENT OPERATION

All machines in the series are available in a variable-speed version, where the compressor capacity is continually adjusted to actual demands – for the most energy-efficient operation possible. Dynamic speed control achieves infinitely variable part-load control.



PRIME CONTROL

The PRIME control is the latest state-of-the-art energy efficient controller to come from BOGE. A large-scale back-lit LC display with clear text information shows error/ maintenance messages, operating status and all operating parameters on three main menus.

Oil-free compressed air with efficiency guarantee: This range

economically and reliably produces oil-free compressed air. Depending on site requirements they can be air or water cooled. 16 models with 32 variants synchronise the compressed air system to meet your demands.

BOGE	BOGE max.			max. free air delivery**					power	•	dimensions	dimensions	weight	weight												
type	pressure		pressure		pressure		pressure		pressure		pressure		pressure						m	ain	fai	1	silenced	super silenced	silenced	super
			(50	Hz)	(60	Hz)	dr	drive motor		W x D x H	W x D x H		silenced													
	bar	psig	m³/min	cfm	m³/min	cfm	kW	hp	kW	hp	mm	mm	kg	kg												
SO 61 A	8	115	6.65	235.00	6.63	234	45	60	4.77	6.4	2906x1295x1886	3312x1295x2385	2654	2934												
	10	150	5.25	185.00	5.11	181	45	60	4.77	6.4	2906x1295x1886	3312x1295x2385	2654	2934												
SO 76 A	8	115	8.86	313.00	8.43	298	55	75	4.77	6.4	2906x1295x1886	3312x1295x2385	2804	3084												
	10	150	7.70	272.00	7.65	270	55	75	4.77	6.4	2906x1295x1886	3312x1295x2385	2804	3084												
SO 101 A	8	115	12.06	426.00	11.99	424	75	100	4.77	6.4	2906x1295x1886	3312x1295x2385	2934	3214												
	10	150	10.46	369.00	9.89	349	75	100	4.77	6.4	2906x1295x1886	3312x1295x2385	2934	3214												
SO 126 A	8	115	13.01	459.00	13.08	462	90	125	4.77	6.4	2906x1295x1959	3312x1295x2459	3046	3326												
	10	150	13.01	459.00	12.31	435	90	125	4.77	6.4	2906x1295x1959	3312x1295x2459	3046	3326												
SO 61 FA	8	115	2.716.65	96235	2.716.65	96235	45	60	4.77*	6.4	2906x1295x1886	3312x1295x2385	2854	3134												
	10	150	3.455.25	122185	3.455.25	122185	45	60	4.77*	6.4	2906x1295x1886	3312x1295x2385	2854	3134												
SO 76 FA	8	115	2.938.86	104313	2.938.86	104313	55	75	4.77*	6.4	2906x1295x1886	3312x1295x2385	3054	3334												
	10	150	3.387.70	119272	3.387.70	119272	55	75	4.77*	6.4	2906x1295x1886	3312x1295x2385	3054	3334												
SO 101 FA	8	115	3.7812.06	134426	3.7812.06	134426	75	100	4.77*	6.4	2906x1295x1886	3312x1295x2385	3074	3354												
	10	150	4.0710.46	144369	4.0710.46	144369	75	100	4.77*	6.4	2906x1295x1886	3312x1295x2385	3074	3354												
SO 126 FA	8	115	3.7613.01	133459	3.7613.01	133459	90	125	4.77*	6.4	2906x1295x1959	3312x1295x2459	3336	3616												
_	10	150	4.1513.01	147459	4.1513.01	147459	90	125	4.77*	6.4	2906x1295x1959	3312x1295x2459	3336	3616												

 $^{\star}~$ Additionally there is an oil pump with a fan motor of 1.5 kW = 2 hp.

BOGE	m	max. free air delivery**							r power		dimensions	weight
type	pres	pressure						main drive		notor	silenced	silenced
			(50 Hz) (60 H		lz)					W x D x H		
	bar	psig	m³/min	cfm	m³/min	cfm	kW	hp	kW	hp	mm	kg
SO 61-2 W	8	115	7.05	249	7.02	248	45	60	0.55	0.75	2810x1314x2000	2218
	10	150	5.57	197	5.40	191	45	60	0.55	0.75	2810x1314x2000	2218
SO 76-2 W	8	115	9.13	323	8.68	307	55	75	0.55	0.75	2810x1314x2000	2328
	10	150	7.84	277	7.92	280	55	75	0.55	0.75	2810x1314x2000	2328
SO 101-2 W	8	115	12.30	435	12.23	432	75	100	0.55	0.75	2810x1314x2000	2539
	10	150	10.67	377	10.09	357	75	100	0.55	0.75	2810x1314x2000	2539
SO 126-2 W	8	115	13.27	469	13.18	466	90	125	0.55	0.75	2810x1314x2000	2621
	10	150	13.14	464	12.31	435	90	125	0.55	0.75	2810x1314x2000	2621
SO 61-2 FW	8	115	2.627.05	93249	2.627.05	93249	45	60	0.55	0.75	2810x1314x2000	2376
	10	150	3.345.57	118197	3.345.57	118197	45	60	0.55	0.75	2810x1314x2000	2376
SO 76-2 FW	8	115	2.849.13	100323	2.849.13	100323	55	75	0.55	0.75	2810x1314x2000	2617
	10	150	3.257.84	114277	3.257.84	114277	55	75	0.55	0.75	2810x1314x2000	2617
SO 101-2 FW	8	115	3.6512.30	129435	3.6512.30	129435	75	100	0.55	0.75	2810x1314x2000	2697
	10	150	4.0210.67	142377	4.0210.67	142377	75	100	0.55	0.75	2810x1314x2000	2697
SO 126-2 FW	8	115	3.8613.27	136469	3.8613.27	136469	90	125	0.55	0.75	2810x1314x2000	2712
	10	150	4.0213.14	142464	4.0213.14	142464	90	125	0.55	0.75	2810x1314x2000	2712

** Free air delivery for the complete package in accordance with ISO 1217, Appendix C, at 20°C ambient temperature and maximum pressure. Emitted sound level as per DIN EN ISO 2151 from 70 dB(A). The technical data is designed for international use: maximum ambient temperature + 40°C, maximum cooling water temperature + 40°C. Different demands on request. Dimensions and construction are subject to change.

SO 150-2 to SO 480-2 – water cooled

oil-free screw compressors



Free air delivery: 16.20 – 51.49 m³/min, 572 – 1818 cfm Pressure range: 8 – 10 bar, 115 – 150 psig Motor range: 110 – 355 kW, 150 – 480 HP





EXTREMELY QUIET

The SO-2 machines are equipped with a combined sound and pulsation absorber. Because of its intelligent design and the use of powerful sound absorbing materials the entire range operates quieter than ever before.



HIGHEST EFFICIENCY

The cooling air flow of the SO-2 machines has been substantially optimised. The air intake from the coolest area and the minimisation of pressure losses additionally increase the free air delivery with a low specific power consumption.



SAFE AND SERVICE FRIENDLY

Particular importance was given to optimise accessibility of maintenance intensive components (e.g. cooler and oil cooler) during the design of the SO-2 machines. An additional separator was integrated to improve intermediate separation – for absolutely safe operation.



FLEXIBLY CONNECTING

The raised position of the compressed air outlet does not require any risers and allows for problem free connection of additional components: e.g. external aftercooler, cyclone separator, filters and dryers. **Oil-free compressed air at the highest level:** The SO-2 generation of oilfree screw compressors sets new standards in the 110 and 355 kW performance class. High FADs, low specific power consumption, extremely quiet operation along with the service friendly design are the benchmarks of this series – for oil-free compressed air production at a superior level!

BOGE	m	max. free air delivery*						motor	power		dimensions	weight
Model	pressure						main	drive	fan motor		super-silenced	super-
			(50 Hz)			(60 Hz)					W x D x H	silenced
	bar	psig	m³/min	cfm	m³/min	cfm	kW	hp	kW	hp	mm	kg
SO 150-2 W	8	115	18.57	656	17.03	601	110	150	0.75	1.0	3230x1520x1820	3300
	10	150	16.20	572	16.93	598	110	150	0.75	1.0	3230x1520x1820	3300
SO 180-2 W	8	115	21.60	763	22.33	789	132	180	0.75	1.0	3230x1520x1820	3350
	10	150	19.60	692	19.86	701	132	180	0.75	1.0	3230x1520x1820	3350
SO 220-2 W	8	115	26.30	929	26.29	928	160	220	0.75	1.0	3230x1520x1820	3400
	10	150	23.20	819	23.89	844	160	220	0.75	1.0	3230x1520x1820	3400
SO 269-2 W	10	150	26.18	925	26.17	924	200	270	0.75	1.0	3230x1520x1820	3600
SO 270-2 W	8	115	34.90	1232	33.43	1181	200	270	1.1	1.5	3780x1800x2150	5200
	10	150	28.40	1003	29.40	1038	200	270	1.1	1.5	3780x1800x2150	5200
SO 340-2 W	8	115	42.36	1496	43.13	1523	250	340	1.1	1.5	3780x1800x2150	5400
	10	150	35.92	1269	36.27	1281	250	340	1.1	1.5	3780x1800x2150	5400
SO 430-2 W	8	115	47.22	1668	46.03	1626	315	430	1.1	1.5	3780x1800x2150	5550
	10	150	46.89	1656	45.95	1623	315	430	1.1	1.5	3780x1800x2150	5550
SO 431-2 W	8	115	51.49	1818	50.96	1800	315	430	1.1	1.5	3780x1800x2150	5550
SO 480-2 W	10	150	51.41	1816	50.89	1797	355	480	1.1	1.5	3780x1800x2150	5550

* Free air delivery for the complete package in accordance with ISO 1217, Appendix C, at 20°C ambient temperature and maximum pressure. Emitted sound level as per DIN EN ISO 2151 from 70 dB(A). The technical data is designed for international use: maximum ambient temperature + 40°C, maximum cooling water temperature + 40°C.

Different demands on request. Dimensions and construction are subject to change.



BOGE Compressed Air Systems GmbH & Co. KG

P.O. box 10 07 13 · 33507 Bielefeld Otto-Boge-Straße 1–7 · 33739 Bielefeld Tel. +49 5206 601-0 · Fax +49 5206 601-200 info@boge.com · www.boge.com



In more than 120 countries worldwide customers from mechanical engineering, industry and trade trust the BOGE know-how in planning, development and production of high quality compressed air systems. Already in its fourth generation, the family-owned company puts all its experience in the development of innovative solutions and outstanding efficient products for the compressed air industry.

Rightly, therefore, the last name of the founder Otto Boge stands for "Best Of German Engineering" today. Who puts emphasis on German engineering skills, highest safety, reliable services and energy efficiency, accesses quality products from BOGE because they have been supplying "the air to work" for more than 100 years.

OUR RANGES OF SERVICES INCLUDE THE FOLLOWING:

- Energy efficient systems development
- Plant design and engineering
- Industy 4.0 solutions, system control and visualisation
- High Speed Turbo compressors
- Oil-free piston, screw and scroll compressors
- Oil injected screw compressors and oil lubricated piston compressors
- Compressed air treatment
- Compressed air distribution and storage
- Compressed air accessories
- Compressed air service
- Nitrogen and oxygen generators

